Short communication

# PROMISING SALT TOLERANT SOYBEAN MUTANTS DEVELOPED THROUGH GAMMA RAY IRRADIATION

#### R.M. Emon\*, M.K. Khatun, M.A. Malek and S.H. Bhuiyan

## Abstract

An experiment was conducted to evaluate the performance of three promising lines along with two check varieties of soybean in respect of plant height, branches per plant, pods per plant, seeds per pod, days to maturity and seed yield, at five different locations during January to April 2022. Significant variations were observed both in individual location and combined over locations for all traits. Among the mutants, average days to maturity ranged from 109-114 days. It indicated that, all the mutant lines as well as check varieties had prolonged days to maturity, which eventually reflected significantly higher grain yield at all locations. Plant height ranged from 34-62 cm and number of branches plant<sup>-1</sup> from 2.9 to 3.6. Mutant SBM-22 produced highest pods plant<sup>-1</sup> (76); whereas, the check varieties Binasoybean-2 and Binasoybean-6 produced 43 Hundred seed weight was higher in Binasoybean-2 (13.4g) and lower hundred seed weight was obtained from SBM-26 (11.1g). Seed vield obtain from the mutants and checks significantly differs from each other. Mutant SBM-25 produced the highest seed yield of 2836 kg ha<sup>-1</sup>. Among the locations, all mutants as well as check varieties gave the highest seed yield at Satkhira. Comparing with imposed salinity level and time, plant height as well as leaf was decreased. All the germinated genotypes were survived at initial salinity 4 dS m<sup>-1</sup> (though 4 dS m<sup>-1</sup> is not at all a problem for salinity) up to 21 days. All the mutants showed moderately tolerant at same treatment up to 7 days after sowing. Binasoybean-2, Binasoybean-6 and Lokon performed well with the advancement of time. Among the mutants SBM-22 and SBM-26 will be selected on the basis of yield contributed characters for further trials.

### Key Words: Soybean, salinity, mutants, maturity, yield

Soybean [*Glycine max* (L.) Merr.] is an important leguminous crop producing the most valuable source of protein and vegetable oil closest to the optimum dietary essential amino acids profiles for human and animal nutrition (Lusas 2004). Soybean has a wide range of genetic variation in protein and oil contents. Domestication of the crop likely occurred between the 11<sup>th</sup> and 15<sup>th</sup> century BC, or perhaps earlier, from northeast China, and subsequently reached China's southern region and neighboring countries such as Korea, Japan, Thailand, the Philippines, etc. (Hymowitz 2004). It was not until the 18th century when soybean was introduced into Europe. In the western hemisphere, soybean was first brought into North America in 1765 and then into Central and South America during the mid-1900s (Hymowitz 2004). Since then, soybean has become a major economic crop for soybean producing areas. Worldwide, the expansion in soybean production is likely due to the increased value of protein and oil in soybean seeds. The range of protein content is from

Plant Breeding Division, Bangladesh Institute of Nuclear Agriculture (BINA), Mymensingh-2202 \*Corresponding author's e-mail: emonbina@vahoo.com

34.1 to 56.8% of dry seed mass, with a mean of 42.1%, while the range of oil content is 8.3 to 27.9%, with a mean of 19.5%. Between these two seed composition traits, there exists a widely known, strong negative correlation (Hurburgh et al., 1990), indicating that efforts to improve protein content often results in decreased oil content, and vice versa. It is extremely rare to find germplasm in which the content for both protein and oil is relatively high (Wilson 2004). Thus, soybean workers who have extended great efforts to improve these important seed traits normally accept a sacrifice of one trait while attempting to improve the other. In recent years, efforts have been made to validate nutritional and pharmaceutical values of soybean protein. In nutrition studies, Birt *et al.* (2004) reported that consumption of soybean-based foods reduces cancer, blood serum cholesterol, osteoporosis and heart disease. As a valuable source of seed protein and vegetable oil for human and animal nutrient, soybean is the most economically important legume crop in many countries in the world. In addition, the values of soybean seed composition have received a sincere attention by soybean researchers to investigate for industrial applications and medical uses. Steadily increased world production and meal consumption of soybean for last ten years indicated that soybean crop continues to be an important leguminous crop plants significantly contributing to various aspects of agricultural production, animal industry, and in particular human health. Different abiotic stresses, drought, salinity, waterlogging/flooding and temperature stress (high and low) are the main factors reducing crop production worldwide and accounts for more than 50% yield loses. When plants are subjected to abiotic stresses, they activate different mechanisms to survive and sustain growth and yield. Thus, it is important to know what mechanisms exist to help plants surviving under severe stress. Plant traits linked to stress tolerance are multigenic, i.e. these traits are controlled by QTL. Molecular markers have been used to map the genomic location of genes/OTL for different traits related to drought, salinity and submergence tolerance in soybean. Salinity is a major environmental stress reducing soybean growth and yield. Cultivated soybean (Glycine max) is considered a salt sensitive crop whereas wild soybean (Glycine soja) is found to be tolerant; thus wild soybean (G. soja) can be used as resistance source for varietal improvement in soybean (G. max). Different authors have reported that yield can be reduced if soybean is subjected to salinity at the vegetative stage, but greater yield reduction occurs under waterlogging stress at the reproductive stage. Tolerance to salinity could increase yield. In Bangladesh maximum saline prone areas are not suitable for growing soybean and other legume and/or oil crops. BINA release two soybean varieties Binasoybean-2 and Binasoybean-6 were performed well in southern region than other cultivated varieties. Lokon is a highly salt tolerant variety but its yield is not acceptable. Day by day salinity increased in the seashore. For that reason, farmers are unable to cultivate those areas. If we can have developed a high yielding salt tolerant soybean mutant or variety for saline prone areas than it's a great value for plant breeding.

Seeds of popular soybean variety Binasoybean-2 and Binasoybean-6 were irradiated with 200, 350 and 400 Gy doses of gamma rays using a  $^{60}$ Co source to induce new genetic variability for earliness, higher yield and yield attributes and planted  $M_1$  generation at

Bangladesh Institute of Nuclear Agriculture (BINA), Mymensingh in 2018 for the selection of improved genotypes in the subsequent generations. Selection for the desired agronomic traits was carried out in  $M_{2-}$   $M_6$  generations based on maturity, higher pod and seed yield and salinity tolerance etc. (Reference from Annual Report). From the mutant (higher yield and yield related traits from four families) population, three  $M_6$  mutant lines SBM-22 (Binasoybean-2-350Gy-Plant-5), SBM-25 (Binasoybean-6-200 Gy-Plant-1) and SBM-26 (Binasoybean-6-200Gy-Plant-4) were finally selected.

Experiments with three  $M_6$  mutants: SBM-22, SBM-25, SBM-26 along with two check varieties (Binasoybean-2 & Binasoybean-6) were put into on-station trial at BINA sub-station farm at Noakhali, Barishal, Satkhira, Magura and Rangpur during Rabi (December 2021 to January 2022), 2022. The experiment was laid out in randomized complete block design with three replications. Spacing between rows was 30 cm, and 5-6 cm between plants in a row. Unit plot size was 12 m<sup>2</sup> (4m × 3m). Sowing was done within last week of December to first week of January, 2022 at different location.

Recommended production practices including application of fertilizers (20-25 kg urea, 60-70 kg TSP, 35-40 kg MoP, 35-45 kg gypsum per acre. Before final ploughing chemical fertilizers should be broadcasted followed by laddering) were followed to ensure normal plant growth and development. Data on various characters, such as plant height, branch number, number of seeds per pod were taken from 10 randomly selected plants. Maturity period was counted when the plant and pods of each plot turned into yellowish brown and all the leaves shed. Plot yield was converted into kg ha<sup>-1</sup>. Appropriate statistical analyses were performed with the mean data of each character. Mean differences of different parameters were tested by Duncan's Multiple Range Test (Gomez and Gomez, 1984). Artificial salinity (crude salt mixed with distilled water and mixed it in the pot) was created with NaCl and maintained 4 dSm<sup>-1</sup>, 6 dSm<sup>-1</sup> and 8 dSm<sup>-1</sup> in each pot (10 kg soil in each pot). Data on visual injury and pod setting rate was recorded from five randomly selected plants of each dose.

The genotypic variation in days to maturity, morphological parameters (plant height and no. of branch plant<sup>-1</sup>), yield attributes (no. of pod plant<sup>-1</sup> & no. of seeds pod <sup>-1</sup>) and seed yield in soybean was significant (Table 1). On an average, maturity period ranged from 109 days (Binasoybean-2) to 114 days (SBM-26). Plant height ranged from 34 cm (Binasoybean-2) to 62 cm (SBM-26) and branches plant<sup>-1</sup> ranged from 2.9 (Binasoybean-2) to 3.6 (SBM-22). Mutant SBM-22 produced highest pods plant<sup>-1</sup> (76); whereas, the check varieties Binasoybean-2 and Binasoybean-6 produced 43 and 53 pods plant<sup>-1</sup>, respectively. Binasoybean-6, SBM-22 and SBM-26 produced the highest number of seeds pod<sup>-1</sup> (3.9). Mutant SBM-25 had the highest pod length (2.9) followed by Binasoybean-2 (2.70) and mutants SBM-26 (2.6). Hundred seed weight was higher in Binasoybean-2 (13.4g) and lower hundred seed weight was obtained from SBM-26 (11.1g). Seed yield obtain from the mutants and checks significantly differs from each other. Mutant SBM-25 produced the highest seed yield of 2836 kg ha<sup>-1</sup> followed by SBM-22 (2696 kg ha<sup>-1</sup>). Among the locations

the highest seed yield was obtained from BINA Sub-station farm Satkhira (2758 kg  $ha^{-1}$ ) followed by the BINA sub-station farm at Barishal (2714 kg  $ha^{-1}$ ).

Locations         varieties maturity         to maturity         plant         plant         plant         plant         plant         plant         plant         plant         glant         glant <thglant< th=""> <thg< th=""><th></th><th>Mutants/</th><th>Days</th><th></th><th>Branches</th><th></th><th>Seeds</th><th>Pod</th><th>100 seed</th><th>Seed</th></thg<></thglant<>		Mutants/	Days		Branches		Seeds	Pod	100 seed	Seed
maturity         (cm)         (no.)         (no.)         (no.)         (no.)         (no.)         (no.)         (cm)         (g)         (g)         (g)           BINA Sub-station, Noakhali         SBM-22         115a         52c         4.3b         55b         3.9b         2.3b         12.5c         2639b           BINA-2         105c         25e         3.6d         44d         3.5c         2.2b         12.0d         2542d           BINA-6         114b         47d         3.5c         2.0c         12.5b         2781b           BiNA-2         115a         61c         3.3a         85a         4.4a         3.0a         13.7a         2874a           Barishal         SBM-22         112b         38d         2.0c         39c         3.0d         2.7b         12.0c         2668d           BINA-5         112b         47c         3.6c         80b         3.9b         2.2b         12.8b         2806b           SBM-26         114a         72a         3.3d         75c         3.2d         1.8d         11.2d         2547a           SBM-26         112b         47c         3.6c         80b         3.9b         2.2b         12.8b	Locations		to	height	plant <sup>-1</sup>	plant <sup>-1</sup>	pod <sup>-1</sup>	length	weight	yield
BINA Sub-station, Noakhali         SBM-25 BINA-6         113b (14b)         62b (73a)         4.4a (73a)         64a (73a)         4.6a (74d)         2.6a (75c)         13.3a (75c)         2.6a (75c)         13.3a (75c)         2.6a (75c)         13.3a (75c)         2.6a (75c)         13.3a (75c)         2.7b (75c)         13.3a (75c)         2.7b (75c)         13.7a (75c)         2.7b (75c)         13.7a (75c)         2.7b (75c)         13.7a (77c)         2.7220d)           BINA Sub-station, Barishal         SBM-26 (75c)         114a (72a)         72a (77c)         3.6d)         84a (75c)         3.0d)         13.7a (77c)         2.74a (77c)         2.7b (77b)         12.0c)         2.66a (77c)           BINA Sub-station, Satkhira         SBM-22         112b         47c         3.6c         80b)         3.9b         2.2b         12.8b         2.0cc)           SBM-25         112b         47c         3.6c         80b)         3.9b         2.2b         12.8b         2.94c)           BINA Sub-station, Satkhira         SBM-22         112b         57b         4.4a         85a         4.0a         2.3a         13.0a         2.9b         2.2b         12.4c         2.71b           BINA Sub-station, Magura         SBM-22         112b         57b         4.3a         84						. ,		. ,	-	
BINA Sub-station, Noakhali         SBM-26         114b         73a         3.7c         46c         3.4d         2.2b         10.3e         2521d           BINA-6         114b         47d         3.5c         47c         3.5c         2.0c         12.7b         2520d           BINA-6         114b         47d         3.5e         47c         3.5c         2.0c         12.7b         2520d           BINA-5         115a         61c         3.3a         85a         4.0b         2.9a         12.5b         278lb           BINA-6         114a         72a         3.0b         84a         3.2c         2.8b         10.5d         2537e           BINA-6         111c         67b         2.2c         62b         3.1c         2.7c         12.0c         2668d           BINA-5         112b         47c         3.6c         80b         3.9b         2.2b         12.8b         2806b           SBM-22         112b         47c         3.3c         75c         3.2d         1.8d         11.2d         2547e           BINA-2         111c         38d         3.3d         75c         3.2d         1.8d         11.2d         2547e           BINA-2 </td <td></td>										
$\begin{array}{c c c c c c c c c c c c c c c c c c c $										
$\begin{array}{c c c c c c c c c c c c c c c c c c c $										
$ \begin{array}{c c c c c c c c c c c c c c c c c c c $										
$ \begin{array}{c c c c c c c c c c c c c c c c c c c $										
Barishal         SBM-26         114a         72a         5.00         84a         5.2c         2.80         10.5d         2557e           BINA-2         112b         38d         2.0c         39c         3.0d         2.7b         12.0c         2668d           BINA-5         111c         67b         2.2c         62b         3.1c         2.6c         12.1c         2710c           SBM-22         112b         53b         4.4a         85a         4.0a         2.3a         13.0a         2940a           Satkhira         SBM-26         114a         59a         3.3d         75c         3.2d         1.8d         11.2d         2547e           BINA-5         111c         38d         3.3d         75c         3.2d         1.8d         11.2d         2547e           BINA-5         111a         46c         3.8b         27d         3.5c         2.0c         12.cc         2785c           BINA Sub-station,         SBM-25         115a         54c         3.2b         85a         4.3a         3.0a         13.5a         2637a           BINA Sub-station,         SBM-26         114a         67a         2.9c         77b         3.6c         2.8c	<b>BINA</b> Sub station									
$ \begin{array}{c c c c c c c c c c c c c c c c c c c $		SBM-26	114a	72a	3.0b	84a	3.2c	2.8b	10.5d	2537e
$ \begin{array}{c} \mbox{SBM-22} & 112b & 47c & 3.6c & 80b & 3.9b & 2.2b & 12.8b & 2806b \\ \mbox{SBM-25} & 112b & 53b & 4.4a & 85a & 4.0a & 2.3a & 13.0a & 2940a \\ \mbox{SBM-26} & 114a & 59a & 3.3d & 75c & 3.2d & 1.8d & 11.2d & 2547e \\ \mbox{BINA-2} & 111c & 38d & 3.3d & 24d & 3.5c & 2.2b & 12.4c & 2715d \\ \mbox{BINA-6} & 113a & 46c & 3.8b & 27d & 3.5c & 2.0c & 12.2c & 2783c \\ \mbox{SBM-22} & 112b & 57b & 4.3a & 84a & 4.2a & 3.0a & 12.9b & 2574b \\ \mbox{SBM-25} & 115a & 54c & 3.2b & 85a & 4.3a & 3.0a & 13.5a & 2637a \\ \mbox{SBM-26} & 114a & 67a & 2.9c & 77b & 3.6c & 2.8c & 12.3c & 2492d \\ \mbox{BINA-2} & 110c & 36d & 2.5d & 48d & 3.7c & 2.9b & 12.8b & 2510c \\ \mbox{BINA-6} & 112b & 54c & 3.1b & 62c & 4.0b & 2.8c & 12.1d & 2550c \\ \mbox{BINA-6} & 112b & 54c & 3.1b & 62c & 4.0b & 2.8c & 12.1d & 2550c \\ \mbox{SBM-22} & 110c & 40c & 2.3d & 73b & 4.1a & 3.4b & 12.9b & 2681b \\ \mbox{SBM-25} & 113b & 36d & 2.6c & 78a & 4.2a & 3.8a & 13.9a & 2887a \\ \mbox{SBM-26} & 115a & 48b & 2.0e & 55e & 3.3d & 2.9d & 11.2d & 2537d \\ \mbox{BINA-2} & 108d & 31e & 3.0b & 60d & 4.0b & 3.2c & 12.1c & 2668c \\ \mbox{BINA-6} & 112b & 54b & 3.5a & 76a & 3.9a & 2.8a & 13.2a & 2696b \\ \mbox{SBM-25} & 113a & 53b & 3.5a & 70b & 3.8a & 2.9a & 13.4a & 2836a \\ \mbox{SBM-26} & 114a & 62a & 3.0c & 67c & 2.9c & 2.7b & 11.1c & 2527d \\ \mbox{BINA-6} & 112b & 56b & 3.2b & 53d & 3.7b & 2.6c & 12.4b & 2646c \\ \mbox{Location mean} \\ \mbox{BINA-6} & 112b & 52b & 3.9a & 51c & 3.7b & 2.2c & 12.2c & 2613d \\ \mbox{BINA-6} & 112b & 52b & 3.9a & 51c & 3.7b & 2.1c & 12.2c & 2758a \\ \mbox{BINA Sub-station, Nakhali} & 113a & 60a & 2.7c & 71a & 4.0a & 2.9b & 12.8a & 253e \\ \mbox{BINA Sub-station, Satkhira} & 112b & 49c & 3.9a & 51c & 3.7b & 2.1c & 12.2c & 2758a \\ \mbox{BINA Sub-station, Magura} & 113a & 54b & 3.2b & 70a & 4.0a & 2.9b & 12.8a & 2553e \\ \mbox{BINA Sub-station, Magura} & 113a & 54b & 3.2b & 70a & 4.0a & 2.9b & 12.8a & 2553e \\ \mbox{BINA Sub-station, Magura} & 113a & 54b & 3.2b & 70a & 4.0a & 2.9b & 12.8a & 2553e \\ \mboblember{BINA Sub-station}, Magura & 113a & 54b $		BINA-2	112b	38d	2.0c	39c	3.0d	2.7b	12.0c	2668d
$\begin{array}{c} \mbox{BINA Sub-station,} \\ \mbox{Satkhira} & \begin{tabular}{lllllllllllllllllllllllllllllllllll$		BINA-6	111c	67b	2.2c	62b	3.1c	2.6c	12.1c	2710c
$ \begin{array}{c} \text{BINA Sub-station,} \\ \text{Satkhira} \\ & \begin{array}{c} \text{SBM-26} \\ \text{BINA-2} \\ \text{BINA-2} \\ \text{I11c} \\ \text{BINA-6} \\ \begin{array}{c} 113a \\ \text{46c} \\ 3.8b \\ 3.3d \\ 24d \\ 3.5c \\ 2.0c \\ 12.2c \\ 2.783c \\ 2.0c \\ 12.2c \\ 2783c \\ 2.783c \\ 2.784c \\ 2.784$		SBM-22	112b	47c	3.6c	80b	3.9b	2.2b	12.8b	2806b
Satkhira         SBM-26         114a         59a         5.3d         75c         5.2d         1.8d         11.2d         254/e           BINA-2         111c         38d         3.3d         24d         3.5c         2.2b         12.4c         2715d           BINA-6         113a         46c         3.8b         27d         3.5c         2.0c         12.2c         2783c           BINA Sub-station,         SBM-22         112b         57b         4.3a         84a         4.2a         3.0a         12.9b         2574b           BINA Sub-station,         SBM-26         114a         67a         2.9c         77b         3.6c         2.8c         12.3c         2492d           BINA-6         112b         54c         3.1b         62c         4.0b         2.8c         12.3c         2492d           BINA-6         112b         54c         3.1b         62c         4.0b         2.8c         12.1d         2550c           BINA-5         110c         40c         2.3d         73b         4.1a         3.4b         12.9b         2681b           BINA-2         108d         31e         3.0b         60d         4.0b         3.2c         12.1c <t< td=""><td>DINA Sub station</td><td>SBM-25</td><td>112b</td><td>53b</td><td>4.4a</td><td>85a</td><td>4.0a</td><td>2.3a</td><td>13.0a</td><td>2940a</td></t<>	DINA Sub station	SBM-25	112b	53b	4.4a	85a	4.0a	2.3a	13.0a	2940a
$ \begin{array}{c c c c c c c c c c c c c c c c c c c $		SBM-26	114a	59a	3.3d	75c	3.2d	1.8d	11.2d	2547e
BINA Sub-station, Magura         SBM-22 SBM-25         112b 115a         57b 54c         4.3a 3.2b         84a         4.2a         3.0a         12.9b         2574b           BINA Sub-station, Magura         SBM-25         115a         54c         3.2b         85a         4.3a         3.0a         13.5a         2637a           BINA-2         110c         36d         2.9c         77b         3.6c         2.8c         12.3c         2492d           BINA-2         110c         36d         2.5d         48d         3.7c         2.9b         12.8b         2510c           BINA-6         112b         54c         3.1b         62c         4.0b         2.8c         12.1d         2550c           SBM-25         113b         36d         2.6c         78a         4.2a         3.8a         13.9a         2887a           SBM-26         115a         48b         2.0e         55e         3.3d         2.9d         11.2d         2537d           BINA-2         108d         31e         3.0b         60d         4.0b         3.2c         12.1c         2668c           BINA-5         112b         51b         3.6a         76a         3.9a         2.8a         13.2a	Satkiilla	BINA-2	111c	38d	3.3d	24d	3.5c	2.2b	12.4c	2715d
$ \begin{array}{c} \text{BINA Sub-station,} \\ \text{Magura} & \begin{array}{ccccccccccccccccccccccccccccccccccc$		BINA-6	113a	46c	3.8b	27d	3.5c	2.0c	12.2c	2783c
BINA Sub-station, Magura         SBM-26         114a         67a         2.9c         77b         3.6c         2.8c         12.3c         2492d           BINA-2         110c         36d         2.5d         48d         3.7c         2.9b         12.8b         2510c           BINA-6         112b         54c         3.1b         62c         4.0b         2.8c         12.1d         2550c           BINA Sub-station, Rangpur         SBM-22         110c         40c         2.3d         73b         4.1a         3.4b         12.9b         2681b           SBM-25         113b         36d         2.6c         78a         4.2a         3.8a         13.9a         2887a           SBM-26         115a         48b         2.0e         55e         3.3d         2.9d         11.2d         2537d           BINA-6         112b         68a         3.4a         65c         3.8c         3.4b         12.3c         2669c           SBM-25         113a         53b         3.5a         70b         3.8a         2.9a         13.4a         2836a           over locations         SBM-26         114a         62a         3.0c         67c         2.9c         2.7b		SBM-22	112b	57b	4.3a	84a	4.2a	3.0a	12.9b	2574b
$\begin{array}{c c c c c c c c c c c c c c c c c c c $		SBM-25	115a	54c	3.2b	85a	4.3a	3.0a	13.5a	2637a
$\begin{array}{c c c c c c c c c c c c c c c c c c c $		SBM-26	114a	67a	2.9c	77b	3.6c	2.8c	12.3c	2492d
$\begin{array}{c} \text{BINA Sub-station,} \\ \text{Rangpur} & \begin{array}{c} \text{SBM-22} & 110\text{c} & 40\text{c} & 2.3\text{d} & 73\text{b} & 4.1\text{a} & 3.4\text{b} & 12.9\text{b} & 2681\text{b} \\ \text{SBM-25} & 113\text{b} & 36\text{d} & 2.6\text{c} & 78\text{a} & 4.2\text{a} & 3.8\text{a} & 13.9\text{a} & 2887\text{a} \\ \text{SBM-26} & 115\text{a} & 48\text{b} & 2.0\text{e} & 55\text{e} & 3.3\text{d} & 2.9\text{d} & 11.2\text{d} & 2537\text{d} \\ \text{BINA-2} & 108\text{d} & 31\text{e} & 3.0\text{b} & 60\text{d} & 4.0\text{b} & 3.2\text{c} & 12.1\text{c} & 2668\text{c} \\ \text{BINA-6} & 112\text{b} & 68\text{a} & 3.4\text{a} & 65\text{c} & 3.8\text{c} & 3.4\text{b} & 12.3\text{c} & 2669\text{c} \\ \end{array} \\ \text{Combined mean} \\ \text{over locations} & \begin{array}{c} \text{SBM-22} & 112\text{b} & 51\text{b} & 3.6\text{a} & 76\text{a} & 3.9\text{a} & 2.8\text{a} & 13.2\text{a} & 2696\text{b} \\ \text{SBM-25} & 113\text{a} & 53\text{b} & 3.5\text{a} & 70\text{b} & 3.8\text{a} & 2.9\text{a} & 13.4\text{a} & 2836\text{a} \\ \text{SBM-26} & 114\text{a} & 62\text{a} & 3.0\text{c} & 67\text{c} & 2.9\text{c} & 2.7\text{b} & 11.1\text{c} & 2527\text{d} \\ \text{BINA-2} & 109\text{c} & 34\text{c} & 2.9\text{c} & 43\text{e} & 3.6\text{b} & 2.7\text{b} & 12.5\text{b} & 2620\text{c} \\ \text{BINA-6} & 112\text{b} & 56\text{b} & 3.2\text{b} & 53\text{d} & 3.7\text{b} & 2.6\text{c} & 12.4\text{b} & 2646\text{c} \end{array} \\ \end{array} \\ \begin{array}{c} \textbf{Location mean} \\ \text{BINA Sub-station, Noakhali} & 112\text{b} & 52\text{b} & 3.9\text{a} & 51\text{c} & 3.7\text{b} & 2.2\text{c} & 12.2\text{c} & 2613\text{d} \\ \text{BINA Sub-station, Satkhira} & 112\text{b} & 49\text{c} & 3.9\text{a} & 51\text{c} & 3.7\text{b} & 2.1\text{c} & 12.2\text{c} & 2714\text{b} \\ \text{BINA Sub-station, Magura} & 113\text{a} & 54\text{b} & 3.2\text{b} & 70\text{a} & 4.0\text{a} & 2.9\text{b} & 12.8\text{a} & 2553\text{e} \end{array} $		BINA-2	110c	36d	2.5d	48d	3.7c	2.9b	12.8b	2510c
$\begin{array}{c} {\rm BINA\ Sub-station,}\\ {\rm Rangpur} & \begin{array}{ccccccccccccccccccccccccccccccccccc$		BINA-6	112b	54c	3.1b	62c	4.0b	2.8c	12.1d	2550c
$\begin{array}{c} \text{BINA Sub-station,} \\ \text{Rangpur} & \begin{array}{c} \text{SBM-26} & 115a & 48b & 2.0e & 55e & 3.3d & 2.9d & 11.2d & 2537d \\ \text{BINA-2} & 108d & 31e & 3.0b & 60d & 4.0b & 3.2c & 12.1c & 2668c \\ \text{BINA-6} & 112b & 68a & 3.4a & 65c & 3.8c & 3.4b & 12.3c & 2669c \\ \end{array} \\ \begin{array}{c} \text{SBM-26} & 112b & 51b & 3.6a & 76a & 3.9a & 2.8a & 13.2a & 2696b \\ \text{SBM-25} & 113a & 53b & 3.5a & 70b & 3.8a & 2.9a & 13.4a & 2836a \\ \text{SBM-26} & 114a & 62a & 3.0c & 67c & 2.9c & 2.7b & 11.1c & 2527d \\ \text{BINA-2} & 109c & 34c & 2.9c & 43e & 3.6b & 2.7b & 12.5b & 2620c \\ \text{BINA-6} & 112b & 56b & 3.2b & 53d & 3.7b & 2.6c & 12.4b & 2646c \\ \end{array} \\ \begin{array}{c} \text{Location mean} \\ \text{BINA Sub-station, Noakhali} & 112b & 52b & 3.9a & 51c & 3.7b & 2.2c & 12.2c & 2613d \\ \text{BINA Sub-station, Barishal} & 113a & 60a & 2.7c & 71a & 4.0a & 2.9b & 12.3c & 2714b \\ \text{BINA Sub-station, Magura} & 113a & 54b & 3.2b & 70a & 4.0a & 2.9b & 12.8a & 2553e \\ \end{array}$		SBM-22	110c	40c	2.3d	73b	4.1a	3.4b	12.9b	2681b
RangpurSBM-26115a48b2.0e55e $3.3d$ $2.9d$ $11.2d$ $2537d$ BINA-2108d31e3.0b60d4.0b $3.2c$ 12.1c2668cBINA-6112b68a $3.4a$ 65c $3.8c$ $3.4b$ 12.3c2669cCombined mean over locationsSBM-22112b51b $3.6a$ 76a $3.9a$ $2.8a$ 13.2a2696bSBM-26114a62a $3.0c$ 67c $2.9c$ $2.7b$ 11.1c2527dBINA-2109c34c $2.9c$ 43e $3.6b$ $2.7b$ 12.5b2620cBINA-6112b56b $3.2b$ 53d $3.7b$ $2.6c$ 12.4b2646cLocation meanBINA Sub-station, Noakhali112b52b $3.9a$ 51c $3.7b$ 2.2c12.2c2613dBINA Sub-station, Satkhira112b49c $3.9a$ 51c $3.7b$ 2.1c12.2c2758aBINA Sub-station, Magura113a54b $3.2b$ 70a $4.0a$ 2.9b12.8a253e		SBM-25	113b	36d	2.6c	78a	4.2a	3.8a	13.9a	2887a
$\begin{array}{c c c c c c c c c c c c c c c c c c c $		SBM-26	115a	48b	2.0e	55e	3.3d	2.9d	11.2d	2537d
$ \begin{array}{c} \mbox{Combined mean} \\ \mbox{over locations} \end{array} \begin{array}{c} \mbox{SBM-22} & 112b & 51b & 3.6a & 76a & 3.9a & 2.8a & 13.2a & 2696b \\ \mbox{SBM-25} & 113a & 53b & 3.5a & 70b & 3.8a & 2.9a & 13.4a & 2836a \\ \mbox{SBM-26} & 114a & 62a & 3.0c & 67c & 2.9c & 2.7b & 11.1c & 2527d \\ \mbox{BINA-2} & 109c & 34c & 2.9c & 43e & 3.6b & 2.7b & 12.5b & 2620c \\ \mbox{BINA-6} & 112b & 56b & 3.2b & 53d & 3.7b & 2.6c & 12.4b & 2646c \\ \hline \mbox{Location mean} \\ \mbox{BINA Sub-station, Noakhali} & 112b & 52b & 3.9a & 51c & 3.7b & 2.2c & 12.2c & 2613d \\ \mbox{BINA Sub-station, Barishal} & 113a & 60a & 2.7c & 71a & 4.0a & 2.9b & 12.3c & 2714b \\ \mbox{BINA Sub-station, Satkhira} & 112b & 49c & 3.9a & 51c & 3.7b & 2.1c & 12.2c & 2758a \\ \mbox{BINA Sub-station, Magura} & 113a & 54b & 3.2b & 70a & 4.0a & 2.9b & 12.8a & 2553e \\ \hline \end{array}$		BINA-2	108d	31e	3.0b	60d	4.0b	3.2c	12.1c	2668c
$ \begin{array}{c} \mbox{Combined mean} \\ \mbox{over locations} \end{array} \begin{array}{c} \mbox{SBM-22} & 112b & 51b & 3.6a & 76a & 3.9a & 2.8a & 13.2a & 2696b \\ \mbox{SBM-25} & 113a & 53b & 3.5a & 70b & 3.8a & 2.9a & 13.4a & 2836a \\ \mbox{SBM-26} & 114a & 62a & 3.0c & 67c & 2.9c & 2.7b & 11.1c & 2527d \\ \mbox{BINA-2} & 109c & 34c & 2.9c & 43e & 3.6b & 2.7b & 12.5b & 2620c \\ \mbox{BINA-6} & 112b & 56b & 3.2b & 53d & 3.7b & 2.6c & 12.4b & 2646c \\ \hline \mbox{Location mean} \\ \mbox{BINA Sub-station, Noakhali} & 112b & 52b & 3.9a & 51c & 3.7b & 2.2c & 12.2c & 2613d \\ \mbox{BINA Sub-station, Barishal} & 113a & 60a & 2.7c & 71a & 4.0a & 2.9b & 12.3c & 2714b \\ \mbox{BINA Sub-station, Satkhira} & 112b & 49c & 3.9a & 51c & 3.7b & 2.1c & 12.2c & 2758a \\ \mbox{BINA Sub-station, Magura} & 113a & 54b & 3.2b & 70a & 4.0a & 2.9b & 12.8a & 2553e \\ \hline \end{array}$		BINA-6	112b	68a	3.4a	65c	3.8c	3.4b	12.3c	2669c
$ \begin{array}{c} \mbox{Combined mean} \\ \mbox{over locations} & \begin{array}{c} \mbox{SBM-25} & 113a & 53b \\ \mbox{SBM-26} & 114a & 62a \\ \mbox{BINA-2} & 109c & 34c \\ \mbox{BINA-2} & 109c & 34c \\ \mbox{Sbb} & 2.9c \\ \mbox{Sbb} & 3.2b \\ \mbox{Sbb} & 3.7b \\ \mbox{Sbb} & 2.7b \\ \mbox{Sbb} & 12.5b \\ \mbox{Sbb} & 2620c \\ \mbox{Sbb} & 2.7b \\ \mbox{Sbb} & 12.5b \\ \mbox{Sbb} & 2646c \\ \end{array} \\ \hline \mbox{Location mean} \\ \hline \mbox{BINA Sub-station, Noakhali} & 112b \\ \mbox{Sbb} & 52b \\ \mbox{Sbb} & 3.9a \\ \mbox{Sbb} & 51c \\ \mbox{Sbb} & 2.7b \\ \mbox{Sbb} & 12.2c \\ \mbox{Sbb} & 2646c \\ \hline \mbox{Location mean} \\ \hline \mbox{BINA Sub-station, Barishal} & 113a \\ \mbox{Sbb} & 60a \\ \mbox{Sbb} & 2.7c \\ \mbox{Sbb} & 3.7b \\ \mbox{Sbb} & 2.2c \\ \mbox{Sbb} & 12.3c \\ \mbox{Sbb} & 2714b \\ \mbox{BINA Sub-station, Satkhira} & 112b \\ \mbox{49c} & 3.9a \\ \mbox{Sbb} & 51c \\ \mbox{3.7b} & 2.1c \\ \mbox{Sbb} & 12.2c \\ \mbox{2758a} \\ \mbox{BINA Sub-station, Magura} & 113a \\ \mbox{54b} & 3.2b \\ \mbox{70a} & 4.0a \\ \mbox{2.9b} & 12.8a \\ \mbox{2553e} \\ \hline \mbox{2553e} \\ \hline \mbox{2553e} \\ \mbox{2553e} \\ \mbox{2553e} \\ \mbox{2553e} \\ \mbox{2554e} \\ \mbox$			112b	51b	3.6a	76a	3.9a	2.8a	13.2a	2696b
Combined mean over locations         SBM-26         114a         62a         3.0c         67c         2.9c         2.7b         11.1c         2527d           BINA-2         109c         34c         2.9c         43e         3.6b         2.7b         12.5b         2620c           BINA-6         112b         56b         3.2b         53d         3.7b         2.6c         12.4b         2646c           Location mean         BINA Sub-station, Noakhali         112b         52b         3.9a         51c         3.7b         2.2c         12.2c         2613d           BINA Sub-station, Barishal         113a         60a         2.7c         71a         4.0a         2.9b         12.3c         2714b           BINA Sub-station, Satkhira         112b         49c         3.9a         51c         3.7b         2.1c         12.2c         2758a           BINA Sub-station, Magura         113a         54b         3.2b         70a         4.0a         2.9b         12.8a         2553e		SBM-25	113a	53b	3.5a	70b	3.8a	2.9a	13.4a	2836a
Over locations         BINA-2         109c         34c         2.9c         43e         3.6b         2.7b         12.5b         2620c           BINA-6         112b         56b         3.2b         53d         3.7b         2.6c         12.4b         2646c           Location mean         BINA Sub-station, Noakhali         112b         52b         3.9a         51c         3.7b         2.2c         12.2c         2613d           BINA Sub-station, Barishal         113a         60a         2.7c         71a         4.0a         2.9b         12.3c         2714b           BINA Sub-station, Satkhira         112b         49c         3.9a         51c         3.7b         2.1c         12.2c         2758a           BINA Sub-station, Magura         113a         54b         3.2b         70a         4.0a         2.9b         12.8a         2553e			114a	62a	3.0c	67c	2.9c		11.1c	2527d
BINA-6112b56b3.2b53d3.7b2.6c12.4b2646cLocation meanBINA Sub-station, Noakhali112b52b3.9a51c3.7b2.2c12.2c2613dBINA Sub-station, Barishal113a60a2.7c71a4.0a2.9b12.3c2714bBINA Sub-station, Satkhira112b49c3.9a51c3.7b2.1c12.2c2758aBINA Sub-station, Magura113a54b3.2b70a4.0a2.9b12.8a2553e						43e				
Location meanBINA Sub-station, Noakhali112b52b3.9a51c3.7b2.2c12.2c2613dBINA Sub-station, Barishal113a60a2.7c71a4.0a2.9b12.3c2714bBINA Sub-station, Satkhira112b49c3.9a51c3.7b2.1c12.2c2758aBINA Sub-station, Magura113a54b3.2b70a4.0a2.9b12.8a2553e		BINA-6	112b	56b	3.2b	53d		2.6c	12.4b	2646c
BINA Sub-station, Noakhali112b52b3.9a51c3.7b2.2c12.2c2613dBINA Sub-station, Barishal113a60a2.7c71a4.0a2.9b12.3c2714bBINA Sub-station, Satkhira112b49c3.9a51c3.7b2.1c12.2c2758aBINA Sub-station, Magura113a54b3.2b70a4.0a2.9b12.8a2553e	Location mean									
BINA Sub-station, Barishal113a60a2.7c71a4.0a2.9b12.3c2714bBINA Sub-station, Satkhira112b49c3.9a51c3.7b2.1c12.2c2758aBINA Sub-station, Magura113a54b3.2b70a4.0a2.9b12.8a2553e			112b	52b	3.9a	51c	3.7b	2.2c	12.2c	2613d
BINA Sub-station, Satkhira112b49c3.9a51c3.7b2.1c12.2c2758aBINA Sub-station, Magura113a54b3.2b70a4.0a2.9b12.8a2553e										
BINA Sub-station, Magura 113a 54b 3.2b 70a 4.0a 2.9b 12.8a 2553e										
20000			111c	45d	2.7c	66b	4.0a	3.3a	12.5b	2688c

 Table 1. Mean performance of soybean mutants along with check varieties for yield and yield contributing characters

**N.B.:** In a column, values with same letter do not differ significantly at 5% level. BINA-2 means Binasoybean-2 & BINA-6 means Binasoybean-6

From this experiment, it was observed that SBM-25 was the best performer among the mutants and checks (Table 1). Further trials will be needed to confirm the result.

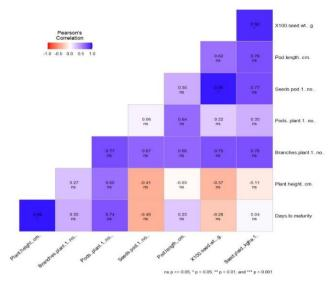


Fig. 1. The correlation coefficient of seven traits with significance levels in soybean mutants

From the correlation coefficient of seven traits with significance levels in soybean mutants (Fig. 1.), it was observed that plant height showed a significant positive correlation with days to maturity and a negative non-significant association with pod length (cm), 100 seed wt. (g) and Seed yield (kg ha<sup>-1</sup>). Seeds pod<sup>-1</sup> (no.) also showed a positive significant correlation with 100 seed wt. (g) and a non-significant association with pod length (cm) and Seed yield (kg ha<sup>-1</sup>). 100 seed wt. (g) showed a positive significant correlation with seed yield (kg ha<sup>-1</sup>). Seed yield (kg ha<sup>-1</sup>) showed a significant correlation with 100 seed wt. (g).

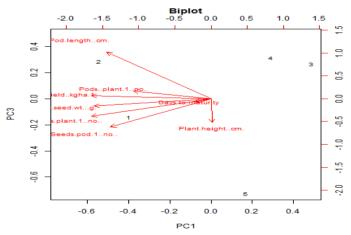


Fig. 2. Principal Components Analysis (PCA) ordination graph; PC1 vs PC2 biplot.

A biplot is a principal component that represents variables that are superimposed on a plot as vectors where the relative length of vectors represents the relative proportion of variability in each variable represented on the biplot (Fig. 2). If the angle between vectors of two traits is  $< 90^{\circ}$  both are positively correlated whereas if the angle is  $> 90^{\circ}$  there is a negative correlation and both vectors show no correlation if the angle is  $90^{\circ}$ . It is mostly used to determine the components where the effect is more to create the genotypic variation. The highest values indicate the highest influence of the trait on the total variation. Biplot analysis determines varietal stability in the multi-environmental trial. Plant height showed a significant positive correlation with days to maturity due to acute angle and a negative non-significant association with pod length (cm), 100 seed wt. (g) and Seed yield (kg ha<sup>-1</sup>) due to obtuse angle. Seeds pod<sup>-1</sup> (no.) also showed a positive significant correlation with 100 seed wt. (g) due to acute angle and a non-significant association with seed yield (kg ha<sup>-1</sup>). Seed yield (kg ha<sup>-1</sup>) showed a significant correlation with seed yield (kg ha<sup>-1</sup>). Seed yield (kg ha<sup>-1</sup>) showed a significant correlation with 100 seed wt. (g) due to acute angle and a non-significant correlation with seed yield (kg ha<sup>-1</sup>).

Comparing with imposed salinity level and time, plant height as well as leaf was decreased. All the germinated genotypes were survived at 4 dS  $m^{-1}$  up to 21 days. The survival data are presented in Table 2. All the mutants showed moderately tolerant at 4 dS  $m^{-1}$  up to 7 days after sowing. Furthermore, Binasoybean-2, Binasoybean-6 and Lokon performed well with the advancement of time.

Varieties/	7 days after seeding			14 da	ys after se	eding	21 days after seeding		
mutant	$4 \text{ dSm}^{-1}$	$6 \mathrm{dSm}^{-1}$	$8 \text{ dSm}^{-1}$	$4 \mathrm{dSm}^{-1}$	$6 \mathrm{dSm}^{-1}$	$8 \mathrm{dSm}^{-1}$	$4 \mathrm{dSm}^{-1}$	$6 \mathrm{dSm}^{-1}$	$8 \mathrm{dSm}^{-1}$
SBM-22	MT	NG	NG	MT	NG	NG	S	NG	NG
SBM-25	MT	NG	NG	MT	NG	NG	S	NG	NG
SBM-26	MT	NG	NG	MT	NG	NG	S	NG	NG
Binasoybean-2	HT	NG	NG	HT	NG	NG	MT	NG	NG
Binasoybean-6	HT	NG	NG	HT	NG	NG	MT	NG	NG
Lokon	HT	NG	NG	HT	NG	NG	HT	NG	NG

Table 2. Visual salt injury (survival) at seedling stage

**N.B.:** HT= Highly tolerant, T= Tolerant, MT= Moderately tolerant, S= Susceptible, HS= highly susceptible and NG= Not germinated.

Total chlorophyll content was sharply decreased at saline condition (Fig. 3) compare to control. The decreasing rate was lower at Lokon than others indicating its salt tolerance potentiality. Total chlorophyll content was relatively higher for the mutants SBM-22 and lower for SBM-26. From the visual salt injury score and chlorophyll content it was concluded that the mutants SBM-25 and SBM-26 was susceptible for salinity whereas Binasoybean-2, Binasoybean-6 and Lokon performed well and could be selected for the parent of stress breeding program.

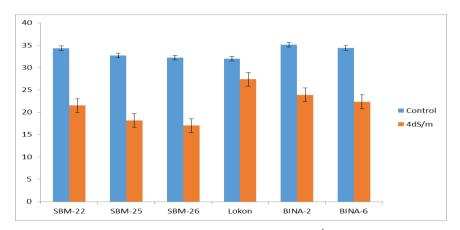


Fig. 3: Chlorophyll content of selected genotypes at saline (4 dS m<sup>-1</sup>) and non-saline condition (Here, BINA-2 means Binasoybean-2 and BINA-6 means Binasoybean-6)

Hybridization is extensively used for creating variation. Emasculation is mandatory for self-pollinated crops, whereas for tiny type flowers like soybean it is too much laborious and time consuming. Mutation breeding is one of the best processes for creating variation in various crops including soybean (Ma et al., 2021). Binasoybean-2 and Binasoybean-6 are two soybean varieties developed earlier used here as parent for irradiation due to the field performance in saline prone areas from previous different experiments. Environmental stresses including salinity, drought, waterlogging, toxic metals, extreme temperatures, etc. are nowadays the center of concern by the environmentalist and plant scientists worldwide as these are badly affecting food production (Hasanuzzaman et al., 2022). Irradiation dosage variation can change the variability of important yield characteristics like as plant height, number of branches plant<sup>-1</sup>, and number of pods plant<sup>-1</sup> etc. (Hanafiah et al., 2010). Salt stress is undoubtedly one of the worst conditions for plant growth as it creates both osmotic and ionic stress. Soybean is known to be partially sensitive to salt which may result in up to 40% yield loss depending upon salinity level. The presence of excess salt in the growing medium of soybean negatively affects the quality and quantity of seed, growth, and nodulation process (Khan et al., 2019). Environmental adversities like salinity are making these tasks more challenging as it hampers soybean growth and productivity by inhibiting germination and other vital physiological processes. Soybean is known to be a moderately salt-sensitive crop, and therefore, to ensure the potential production of soybean we need to minimize the salt stress-induced damages in soybean (Hasanuzzaman et al., 2016). The present investigation of  $M_6$  generation selection procedure also supported by Shalini *et al.*, (2016) and Upadhyay et al., (2019). The positive responses of mutation breeding for developing early maturity with higher yield salt tolerant soybean mutants was also found in Malek et al., 2022; Nilahayati et al., 2019 and Khan and Tyagi (2010) report from several experiments. We need to further trial in hydroponic culture solutions and also in the farmers filed for the appropriate evaluation. Based on agronomic performance studied mutant's overall performances indicated that these lines may use for advanced breeding trials.

In summary it was revealed that successfully deciphering of irradiated variations involving soybean to adapt to distinct environments will be able to help to break the bottle neck of soybean breeding. Mutation breeding has tremendous application for creating heritable genetic variability that alters the DNA structure of the plant species and able to generate unique traits. Based on the genetic variability and coefficient study it was found that plant height, maturity period and pods plant<sup>-1</sup> was the most dominant yield contributing traits of soybean. Agronomic performances relation to yield and yield attributing characters SBM-25 and SBM-26 are the promising mutants. Furthermore, based on agronomic trait performance, studied mutants may use for high yielding soybean breeding program and further trials should be needed in saline prone areas.

## References

- Birt, D.F., Hendrick, S., Alekel. D.L. and Anthony, M. 2004. Soybean and the prevention of chronic human disease. In: Boerma HR, Specht, JE (eds.) Soybeans: Improvement, Production, and Uses. Agron Monogr, 3<sup>rd</sup> edn. No. 16, ASA-CSSA-SSSA, Madison, WI, USA, pp 1047–1117.
- Gomez, K.A. and Gomez, A.A. 1984. Statistical Procedure for Agricultural Research. 2<sup>nd</sup> Edn. John Wiley and Sons, New York. 97-411.
- Hanafiah, D.S., Trikoesoemaningtyas, T., Yahya, S. and Wirnas, D. 2010. Induced mutations by gamma ray irradiation to Argomulyo soybean (*Glycine max*) variety. Nusantara Bioscience, 2(3), 121-125.
- Hasanuzzaman, M., Nahar, K., Rahman, A., Mahmud, J.A., Hossain, M.S. and Fujita, M. 2016. Soybean production and environmental stresses. In: Miransari M, editor. Environmental Stresses in Soybean Production. London: Academic Press. pp. 61-102.
- Hasanuzzaman, M., Parvin, K., Anee, T.I., Masud, A.W.C. and Nowroz, F. 2022. Salt Stress Responses and Tolerance in Soybean. Pp. 1-37. DOI: http://dx.doi.org/10.5772/intechopen.102835.
- Hurburgh, C.R.Jr., Brumm, T.J., Guinn, J.M. and Hartwig, R.A. 1990. Protein and oil patterns in US and world soybean markets. J Am Oil Chem Soc 67:966-973.
- Hymowitz, T. 2004. Speciation and cytogenetics. In: Boerma HR, Specht JE (eds) Soybeans: improvement, production, and uses. Agron Monogr, 3<sup>rd</sup> edn. No. 16, ASA-CSSA-SSSA, Madison, WI, USA, pp 97–136.
- Khan, M.A., Asaf, S.K.A., Ullah, I., Ali, S. and Kang, S.M. 2019. Alleviation of salt stress response in soybean plants with the endophytic bacterial isolate *Curtobacterium sp.* SAK1. Annals of Microbiology.69:797-808.
- Khan, M.H. and Tyagi, S.D. 2010. Induced morphological mutants in soybean [*Glycine max* (L.) Merrill]. Frontiers of Agriculture in China 4(2):175-180.
- Lusas, E.W. 2004. Soybean processing and utilization. In: Boerma HR, Specht JE (eds.) Soybeans: improvement, production, and uses. Agron Monogr, 3<sup>rd</sup> edn. No. 16, ASA-CSSA-SSSA, Madison, WI, USA, pp 949–1036.

- Ma, L., Kong, F., Sun, K., Wang, T. and Guo, T. 2021. From Classical Radiation to Modern Radiation: Past, Present, and Future of Radiation Mutation Breeding. Front. Public Health 9:768071. doi: 10.3389/fpubh.2021.768071.
- Malek, M.A, Emon, R.M., Khatun, M.K., Bhuiyan, M.S.H., Nevame, A.Y.M. and Alam, M.A. 2022. Binasoybean-6: A High Yielding Mutant Soybean Variety Developed through Sustainable Mutation Breeding. Legume Research. 45(2): 143-148.
- Nilahayati, Rosmayati, Hanafiah, D.S. and Harahap, F. 2019. The genotype selection of M3 generation of Kipas Putih soybean with gamma-ray irradiation on agronomic characters, early maturity and high yielding mutants. Bulgarian Journal of Agricultural Science, 25(1), 97-102.
- Shalini, S.H., Ram, S., Bhushan, S.H. and Ahmad, E. 2016. Genetic variability, heritability and genetic advance of yield and quality traits in linseed (*Linumusitatissimum* L.). Int. J. Plant Sci. 11 (2), 270–274. https://doi.org/10.15740/HAS/IJPS/11.2/270-274.
- Upadhyay, S., Nandan, M. and Ashish, K.T. 2019. Assessment of variability among flax type linseed genotypes (*Linumusitatissimum* L.) of Chhattisgarh plains. Int. J. Curr. Microbiol. App. Sci. 8 (6), 2633-2637. https://doi.org/10.20546/ijcmas.2019.806.316.
- Wilson, R.F. 2004. Seed composition. In: Boerma HR, Specht JE (eds.) Soybeans: improvement, production, and uses. Agron Monogr, 3<sup>rd</sup> edn. No. 16, ASA-CSSA-SSSA, Madison, WI, USA, pp 621-677.